

Interviews with 1,008 adult Americans conducted by telephone by Opinion Research Corporation on November 3-5, 2006. The margin of sampling error for results based on the total sample is plus or minus 3 percentage points and for results based on half-samples is plus or minus 4.5 percentage points. The sample included 934 registered voters (plus or minus 3 percentage points) and 636 likely voters (plus or minus 4 percentage points).

FOR RELEASE: MONDAY, NOVEMBER 6 AT 4 PM



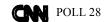
5. Do you think the country would be better off if the Republicans controlled Congress, if the Democrats controlled Congress, or would the country be the same regardless of which party controlled Congress?

| | Nov. 3-5 |
|-----------------|----------|
| Republicans | 20% |
| Democrats | 39% |
| Same regardless | 37% |
| No opinion | 3% |

CNN/USA TODAY/GALLUP TRENDS

| | Republicans | <u>Democrats</u> | Same regardless | No opinion |
|-------------------|-------------|------------------|-----------------|---------------|
| 2004 Mar 5-7 | 25 | 31 | 39 | 5 |
| 2002 Nov 8-10 | 28 | 22 | 47 | 3 |
| 2002 Oct 31-Nov 3 | 25 | 27 | 42 | 6 |
| 1998 Oct 23-25 | 24 | 22 | 48 | 6 |

-2-



6. Next, we'd like to get your overall opinion of some people in the news. As I read each name, please say if you have a favorable or unfavorable opinion of these people -- or if you have never heard of them. (RANDOMIZED)

| | Favor- <u>able</u> | Unfavor- <u>able</u> | Never <u>Heard of</u> | No <u>Opinion</u> |
|--------------------------------------|-----------------------|-------------------------|--------------------------|----------------------|
| Speaker of the House Dennis Hastert | | | | |
| November 3-5 | 22% | 32% | 27% | 19% |
| October 6-8 | 28% | 36% | 24% | 12% |
| Democratic House Leader Nancy Pelosi | | | | |
| November 3-5 | 35% | 24% | 23% | 19% |
| October 6-8 | 35% | 26% | 29% | 11% |
| Newt Gingrich | | | | |
| November 3-5 | 28% | 44% | 13% | 16% |

CNN/USA TODAY/GALLUP TRENDS

Speaker of the House Dennis Hastert

1996 Mar 15-17

1996 Jan 12-15

1995 Aug 4-7 1994 Dec 28-30**

1994 Nov 28-29**

1994 Oct 7-9*

| Speaker of the House Dennis | Hastert | | | |
|-----------------------------|------------------|--------------------|----------------|------------|
| • | <u>Favorable</u> | <u>Unfavorable</u> | Never heard of | No opinion |
| 20047120 | 0.7 | | 2.1 | 0.5 |
| 2004 Jul 30-Aug 1 | 27 | 17 | 31 | 25 |
| 2003 Jul 25-27 | 28 | 12 | 41 | 19 |
| 2003 Jan 3-5 | 32 | 10 | 36 | 22 |
| 2002 Sep 23-26 | 30 | 11 | 31 | 28 |
| 2002 Jul 26-28 | 31 | 15 | 29 | 25 |
| 2001 Aug 3-5 | 29 | 15 | 36 | 20 |
| 2000 Oct 25-28 | 28 | 9 | 37 | 26 |
| 1999 Sep 10-14 | 23 | 7 | 22 | 48 |
| 1999 Feb 19-21 | 31 | 10 | 32 | 27 |
| House Democratic Leader, N | ancy Pelosi | | | |
| | <u>Favorable</u> | <u>Unfavorable</u> | Never heard of | No opinion |
| 2003 Jul 25-27 | 23 | 19 | 42 | 16 |
| 2003 Jan 3-5 | 23 | 18 | 39 | 20 |
| Newt Gingrich | | | | |
| | <u>Favorable</u> | <u>Unfavorable</u> | Never heard of | No opinion |
| 2003 Jul 25-27 | 39 | 42 | 8 | 11 |
| 1998 Jun 5-7 | 32 | 53 | 5 | 10 |
| 1998 Feb 13-15 | 37 | 48 | 4 | 11 |
| 1997 Jun 26-29 | 25 | 61 | 4 | 10 |
| 1997 Apr 18-20 | 24 | 62 | 6 | 8 |
| 1997 Jan 3-5 | 25 | 61 | 5 | 9 |
| 1006 14 15 17 | 2.4 | 50 | (| 10 |

-4-



November 3-5, 2006

^{**}WORDING: Incoming Speaker of the House, Newt Gingrich

^{*}WORDING: House Minority Leader, Newt Gingrich

QUESTIONS 7 AND 8 ROTATED

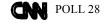
7. If the Democrats win control of Congress in this November's election, do you think that their policies would move the country in the right direction or the wrong direction in each of the following areas: (RANDOMIZE)

| | Right | Wrong | No |
|--|-----------|-----------|----------------|
| | Direction | Direction | Opinion |
| | | | |
| Economy | 58% | 35% | 7% |
| Terrorism | 55% | 38% | 7% |
| Iraq | 54% | 39% | 7% |
| Moral issues such as same-sex marriage | 51% | 40% | 9% |
| and stem cell research | | | |
| Ethics in government | 49% | 40% | 11% |
| Taxes | 49% | 44% | 7% |
| The amount of money the | 49% | 44% | 7% |
| government spends | | | |
| Illegal immigration | 47% | 41% | 12% |

8. If the Republicans retain control of Congress in this November's election, do you think that their policies would move the country in the right direction or the wrong direction in each of the following areas: (RANDOMIZE)

| | Right | Wrong | No |
|--|-----------|------------------|----------------|
| | Direction | <u>Direction</u> | Opinion |
| | | | |
| Economy | 43% | 53% | 4% |
| Terrorism | 47% | 46% | 7% |
| Iraq | 34% | 60% | 6% |
| Moral issues such as same-sex marriage | 35% | 56% | 9% |
| and stem cell research | | | |
| Ethics in government | 35% | 57% | 9% |
| Taxes | 37% | 59% | 4% |
| The amount of money the | 25% | 69% | 6% |
| government spends | | | |
| Illegal immigration | 40% | 52% | 8% |

-5-



9. How well are things going in the country today? (ASKED OF HALF SAMPLE)

| | Nov. | Oct. | Sept. 29- | Aug. 30- | Aug. | May |
|--------------|------------|------------|-----------|----------|------------|------------|
| | <u>3-5</u> | <u>6-8</u> | Oct. 2 | Sept. 2 | <u>2-3</u> | <u>5-7</u> |
| Very well | 9% | 12% | 8% | 9% | 8% | 8% |
| Fairly well | 42% | 37% | 43% | 37% | 47% | 38% |
| Pretty badly | 30% | 30% | 26% | 29% | 29% | 33% |
| Very badly | 18% | 19% | 23% | 25% | 15% | 20% |
| No opinion | 1% | 1% | * | 1% | * | 2% |

CNN/USA TODAY/GALLUP TRENDS

| | Very <u>well</u> | Fairly <u>well</u> | Pretty <u>badly</u> | Very <u>badly</u> | No opinion | Very/ fairly <u>well</u> | Very/ pretty <u>badly</u> |
|------------------|---------------------|-----------------------|------------------------|----------------------|---------------|--------------------------------|---------------------------------|
| 2006 Feb 9-12 | 5 | 47 | 33 | 14 | 1 | 52 | 47 |
| 2005 Nov 11-13 | 5 | 44 | 32 | 18 | 1 | 49 | 50 |
| 2005 Sep 8-11 ^ | 6 | 44 | 36 | 14 | * | 50 | 50 |
| 2005 Jul 22-24 | 9 | 49 | 28 | 13 | 1 | 58 | 41 |
| 2005 Apr 1-2 | 9 | 52 | 28 | 10 | 1 | 61 | 38 |
| 2005 Jan 7-9 | 8 | 50 | 28 | 13 | 1 | 58 | 41 |
| 2004 Oct 29-31 ^ | 12 | 43 | 27 | 17 | 1 | 55 | 44 |
| 2004 Oct 9-10 | 8 | 46 | 33 | 13 | * | 54 | 46 |

[^] Asked of a half sample.

Trend Continued on the Next Page

CNN/TIME TRENDS

| | Very/ | Very/ | | Very/ | Very/ | | Very/ | Very/ |
|-------------------|--------|--------|-------------------|--------|--------|----------------|--------|--------|
| | fairly | pretty | | fairly | pretty | | fairly | pretty |
| _ | well | badly | | well | badly | | well | badly |
| 2004 May 12-13 | 60 | 39 | 2000 Oct 25-26 | 79 | 19 | 1998 Jan 14-15 | 65 | 32 |
| 2004 Apr 8 | 63 | 36 | 2000 Oct 12-13 | 76 | 22 | 1997 Oct 30 | 67 | 31 |
| 2004 Feb 5-6 | 52 | 47 | 2000 Oct 4-5 | 77 | 22 | 1997 Sep 10-11 | 63 | 34 |
| 2004 Jan 14-15 | 53 | 46 | 2000 Sep 6-7 | 79 | 19 | 1997 Jul 30-31 | 69 | 29 |
| 2003 Dec 30-Jan 1 | 49 | 49 | 2000 Aug 9-10 | 77 | 21 | 1997 Jun 4-5 | 64 | 34 |
| 2003 Nov 18-19 | 52 | 46 | 2000 Jul 26-27 | 74 | 24 | 1997 May 7-8 | 63 | 35 |
| 2003 Sep 3-4 | 49 | 49 | 2000 Jun 14-15 | 72 | 27 | 1997 Apr 16-17 | 62 | 37 |
| 2003 Jul 16-17 | 57 | 42 | 2000 Mar 8-9 | 76 | 22 | 1997 Mar 11-12 | 57 | 41 |
| 2003 May 21-22 | 60 | 39 | 2000 Feb 2-3 | 78 | 17 | 1997 Feb 26-27 | 64 | 35 |
| 2003 Mar 27 | 63 | 36 | 2000 Jan 12-13 | 81 | 19 | 1997 Feb 5-6 | 67 | 33 |
| 2003 Feb 19-20 | 52 | 47 | 2000 Jan 5-6 | 80 | 19 | 1997 Jan 8-9 | 63 | 35 |
| 2003 Feb 6 | 53 | 46 | 1999 Nov 10-11 | 68 | 30 | 1996 Oct | 67 | 32 |
| 2003 Jan 15-16 | 49 | 49 | 1999 Jul 14-15 | 70 | 28 | 1996 Jun | 61 | 37 |
| 2002 Dec 17-18 | 54 | 45 | 1999 Jun 9-10 | 69 | 31 | 1996 Jun | 62 | 37 |
| 2002 Nov 13-14 | 56 | 42 | 1999 May 26-27 | 61 | 37 | 1996 Feb | 53 | 44 |
| 2002 Oct 23-24 | 49 | 49 | 1999 Mar 25 | 70 | 29 | 1996 Jan | 48 | 50 |
| 2002 Aug 28-29 | 57 | 41 | 1999 Mar 4 | 73 | 26 | 1996 Jan | 48 | 50 |
| 2002 Jul 10-11 | 59 | 39 | 1999 Jan 20-21 | 77 | 22 | 1995 Dec | 54 | 44 |
| 2002 Jun 19-20 | 57 | 41 | 1999 Jan 7 | 74 | 25 | 1995 Oct | 46 | 52 |
| 2002 May 22-23 | 64 | 35 | 1998 Dec 17-18 | 60 | 38 | 1995 Oct | 47 | 51 |
| 2002 Apr 10-11 | 61 | 38 | 1998 Oct 14-15 | 78 | 21 | 1995 Sep | 50 | 49 |
| 2002 Mar 13-14 | 69 | 29 | 1998 Sep 23-24 | 72 | 26 | 1995 Sep | 50 | 49 |
| 2002 Jan 23-24 | 66 | 34 | 1998 Sep 16-17 | 72 | 25 | 1995 Aug | 47 | 52 |
| 2001 Dec 19-20 | 64 | 34 | 1998 Aug 18 | 77 | 21 | 1995 Jul | 51 | 47 |
| 2001 Nov 7-8 | 63 | 35 | 1998 Jul 30 | 68 | 31 | 1995 Jun | 53 | 47 |
| 2001 Oct 12 | 65 | 33 | 1998 Jun 30-Jul 1 | 67 | 31 | 1995 Jun | 45 | 51 |
| 2001 Sep 27 | 59 | 38 | 1998 Jun 26-Jul 5 | 55 | 44 | 1995 May | 50 | 49 |
| 2001 Sep 13 | 45 | 53 | 1998 May 18-19 | 66 | 30 | 1995 Apr | 46 | 52 |
| 2001 Jul 17-18 | 70 | 29 | 1998 Apr 8-9 | 70 | 30 | 1995 Mar | 52 | 46 |
| 2001 May 23-24 | 65 | 33 | 1998 Mar 18-19 | 76 | 25 | 1995 Mar | 49 | 48 |
| 2001 Feb 7-8 | 71 | 28 | 1998 Feb 4-5 | 74 | 25 | 1995 Feb | 54 | 44 |
| 2001 Jan 10-11 | 73 | 24 | 1998 Jan 28-29 | 79 | 19 | 1995 Jan | 58 | 41 |
| 2000 Nov 10 | 74 | 25 | 1998 Jan 22 | 68 | 31 | 1995 Jan | 56 | 43 |

-7-

Trend Continued on the Next Page



CNN/TIME TRENDS (continued)

| | Very/ | Very/ | | Very/ | Very/ | | Very/ | Very/ |
|-----------------------|--------|--------|-----------|--------|--------|-----------------------|--------|--------|
| | fairly | pretty | | fairly | pretty | | fairly | pretty |
| | well | badly | | well | badly | | well | badly |
| 1995 Jan | 54 | 44 | 1992 Feb | 35 | 62 | 1985 Sep | 67 | 33 |
| 1994 Dec | 55 | 44 | 1992 Jan | 29 | 71 | 1985 Jul | 70 | 31 |
| 1994 Nov | 49 | 48 | 1992 Jan | 35 | 64 | 1985 Apr | 69 | 32 |
| 1994 Oct | 50 | 49 | 1992 Jan | 36 | 64 | 1984 Dec | 74 | 26 |
| 1994 Oct | 51 | 47 | 1991 Dec | 29 | 71 | 1984 Oct | 74 | 26 |
| 1994 Sep | 45 | 53 | 1991 Nov | 36 | 64 | 1984 Sep | 71 | 30 |
| 1994 Sep | 46 | 53 | 1991 Oct | 42 | 56 | 1984 Aug | 68 | 32 |
| 1994 Sep | 42 | 57 | 1991 Oct | 42 | 58 | 1984 Jan | 67 | 32 |
| 1994 Aug | 42 | 58 | 1991 Sep | 49 | 49 | 1983 Dec | 60 | 40 |
| 1994 Aug | 45 | 52 | 1991 Aug | 53 | 47 | 1983 Sep | 56 | 45 |
| 1994 Aug | 49 | 50 | 1991 Jun | 53 | 47 | 1983 Jun | 58 | 41 |
| 1994 Jul | 51 | 48 | 1991 May | 53 | 47 | 1983 Mar | 46 | 55 |
| 1994 Jun | 49 | 49 | 1991 Apr | 56 | 42 | 1982 Dec | 35 | 65 |
| 1994 Jun | 56 | 41 | 1991 Apr | 59 | 41 | 1982 Oct | 40 | 60 |
| 1994 May | 48 | 51 | 1991 Mar | 74 | 26 | 1982 Jun | 40 | 60 |
| 1994 May | 49 | 50 | 1991 Feb | 58 | 42 | 1982 Mar | 39 | 62 |
| 1994 Apr | 47 | 52 | 1991 Jan | 39 | 61 | 1981 Dec | 43 | 58 |
| 1994 Apr | 53 | 44 | 1990 Dec | 45 | 55 | 1981 Sep | 53 | 47 |
| 1994 Mar | 48 | 49 | 1990 Nov | 42 | 58 | 1981 May | 51 | 50 |
| 1994 Mar | 49 | 50 | 1990 Oct | 38 | 62 | 1981 Jan | 26 | 74 |
| 1994 Feb | 47 | 51 | 1990 Oct | 41 | 59 | 1980 Oct | 32 | 68 |
| 1994 Jan | 52 | 47 | 1990 Oct | 42 | 58 | 1980 Aug | 30 | 70 |
| 1993 Dec | 48 | 50 | 1990 Sep | 52 | 48 | 1980 May | 21 | 79 |
| 1993 Nov | 45 | 54 | 1990 Aug | 55 | 45 | 1980 Mar | 24 | 76 |
| 1993 Oct | 40 | 58 | 1990 Jul | 55 | 45 | 1980 Jan | 34 | 65 |
| 1993 Oct | 39 | 58 | 1990 May | 61 | 37 | 1979 Dec | 36 | 64 |
| 1993 Oct | 41 | 59 | 1990 Apr | 62 | 38 | 1979 Oct | 36 | 68 |
| 1993 Sep | 47 | 52 | 1990 Mar | 62 | 38 | 1979 Aug | 31 | 70 |
| 1993 Sep | 42 | 57 | 1990 Feb | 70 | 30 | 1979 Apr | 36 | 65 |
| 1993 Aug | 39 | 58 | 1990 Jan | 67 | 33 | 1978 Oct | 56 | 44 |
| 1993 Aug | 41 | 57 | 1989 Oct | 62 | 38 | 1978 May | 49 | 51 |
| 1993 Jun | 41 | 56 | 1989 Jun | 61 | 39 | 1978 Mar | 53 | 47 |
| 1993 May | 40 | 58 | 1989 Jan | 69 | 31 | 1977 Nov | 64 | 35 |
| 1993 May | 43 | 56 | 1988 Oct | 70 | 31 | 1977 Jul | 69 | 31 |
| 1993 Apr | 45 | 53 | 1988 Sep | 73 | 27 | 1977 May | 65 | 35 |
| 1993 Mar | 48 | 50 | 1988 Apr | 64 | 40 | 1977 Mar | 69 | 31 |
| 1993 Feb | 48 | 49 | 1988 Mar | 65 | 33 | 1976 Oct | 56 | 44 |
| 1993 Feb | 48 | 49 | 1988 Feb | 60 | 37 | 1976 Sep | 57 | 44 |
| 1993 Jan | 53 | 45 | 1988 Jan | 62 | 38 | 1976 Aug | 60 | 40 |
| 1993 Jan | 47 | 52 | 1987 Oct | 58 | 42 | 1976 Jun | 50 | 50 |
| 1992 Oct | 35 | 65 | 1987 Aug | 61 | 39 | 1976 Apr | 52 | 48 |
| 1992 Sep | 32 | 68 | 1987 May | 64 | 37 | 1976 Jan | 46 | 55 |
| 1992 Sep 1992 Aug | 35 | 63 | 1987 Feb | 61 | 40 | 1975 May | 40 | 61 |
| 1992 Aug 1992 Jul | 31 | 67 | 1987 Jan | 61 | 39 | 1975 May 1975 Jan | 23 | 78 |
| 1992 Jun | 35 | 62 | 1986 Sep | 63 | 37 | 1973 Sali 1974 Sep | 30 | 70 |
| 1992 Jun 1992 Jun | 33 | 65 | 1986 Jul | 69 | 31 | 1974 Sep 1974 Mar | 29 | 70 |
| 1992 Juli 1992 May | 30 | 68 | 1986 May | 65 | 34 | 17/7 18101 | 47 | / 1 |
| 1992 May 1992 Apr | 33 | 65 | 1986 Apr | 67 | 32 | | | |
| 1992 Apr 1992 Mar | 33 | 66 | 1985 Nov | 70 | 31 | | | |
| 1 / 7 4 IVIGI | 33 | 00 | 1703 1101 | 70 | 31 | 1 | | |



Would you say you are generally content with the way things are going in the country today, or is there something you would say you are angry about? (ASKED OF HALF 10. SAMPLE)

| | Nov. <u>3-5</u> | Aug. 30- Sept. 2 |
|-----------------------|-----------------|---------------------|
| Generally content | 20% | 21% |
| Angry about something | 73% | 76% |
| No opinion | 7% | 3% |

CNN/USA TODAY/GALLUP TRENDS

| | Generally content | Angry about something | No <u>opinion</u> |
|--------------------------|-------------------|-----------------------|----------------------|
| 2006 Feb 9-12* | 32 | 59 | 8 |
| 2004 Jan 9-11* | 47 | 50 | 3 |
| 2003 Oct 10-12 | 39 | 59 | 2 |
| 2002 Oct 21-22 | 42 | 54 | 4 |
| 2001 Jan 15-16 | 50 | 46 | 4 |
| 2000 Jan 17-19 | 57 | 39 | 4 |
| 2000 Jan 13-16 | 56 | 40 | 4 |
| 2000 Jan 7-10 | 57 | 40 | 3 |
| * Asked of a half sample | | | |

Asked of a half sample.

11. How worried are you that you or someone in your family will become a victim of terrorism -- very worried, somewhat worried, not too worried, or not worried at all?

| | Nov. | Aug. |
|--------------------|------------|--------------|
| | <u>3-5</u> | <u>18-20</u> |
| Very worried | 9% | 8% |
| Somewhat worried | 31% | 28% |
| Not too worried | 33% | 36% |
| Not worried at all | 27% | 29% |
| No opinion | * | * |

CNN/USA TODAY/GALLUP TRENDS

| | | | | Not | |
|------------------|---------|----------|---------|---------|---------|
| | Very | Somewhat | Not too | worried | No |
| | worried | worried | worried | at all | opinion |
| | | | | | |
| 2006 Jan 20-22* | 14 | 29 | 34 | 23 | 1 |
| 2005 Dec 16-18 | 11 | 30 | 37 | 22 | * |
| 2005 Jul 22-24 | 14 | 33 | 30 | 23 | * |
| 2005 Jun 16-19 | 8 | 30 | 36 | 26 | * |
| 2005 Jan 7-9 | 10 | 28 | 37 | 24 | 1 |
| 2004 Dec 17-19 | 13 | 28 | 34 | 25 | * |
| 2004 Oct 14-16 | 13 | 34 | 33 | 20 | * |
| 2004 Sep 3-5* | 11 | 32 | 36 | 21 | * |
| 2004 Aug 9-11* | 8 | 26 | 36 | 30 | * |
| 2004 Feb 9-12 | 10 | 30 | 36 | 24 | * |
| 2004 Jan 2-5 | 5 | 23 | 42 | 30 | * |
| 2003 Dec 5-7 | 9 | 28 | 38 | 25 | * |
| 2003 Aug 25-26 | 11 | 30 | 33 | 26 | |
| 2003 Jul 18-20* | 6 | 24 | 38 | 32 | * |
| 2003 Apr 22-23* | 8 | 26 | 39 | 26 | 1 |
| 2003 Mar 22-23 | 8 | 30 | 38 | 24 | * |
| 2003 Feb 17-19 | 8 | 28 | 33 | 31 | |
| 2003 Feb 7-9* | 13 | 35 | 34 | 18 | * |
| 2003 Jan 23-25 | 8 | 31 | 36 | 25 | * |
| 2002 Sep 2-4 | 8 | 30 | 37 | 25 | * |
| 2002 May 28-29 | 9 | 31 | 37 | 22 | * |
| 2002 Apr 22-24 | 8 | 27 | 39 | 25 | * |
| 2002 Mar 4-7 | 12 | 33 | 32 | 23 | * |
| 2002 Feb 4-6* | 8 | 27 | 39 | 25 | 1 |
| 2001 Nov 26-27 | 8 | 27 | 34 | 30 | * |
| 2001 Nov 2-4 | 11 | 28 | 34 | 26 | 1 |
| 2001 Oct 19-21 † | 13 | 30 | 33 | 23 | 1 |
| 2001 Oct 11-14 † | 18 | 33 | 35 | 14 | * |
| 2001 Oct 5-6 † | 24 | 35 | 27 | 14 | * |
| 2001 Sep 21-22 † | 14 | 35 | 32 | 18 | 1 |
| 2001 Sep 14-15 † | 18 | 33 | 35 | 13 | 1 |
| 2001 Sep 11 † ‡ | 23 | 35 | 24 | 16 | 1 |
| 2000 Apr 7-9* | 4 | 20 | 41 | 34 | 1 |
| 1998 Aug 20 ‡ | 10 | 22 | 38 | 29 | 1 |
| 1996 Jul 20-21 ‡ | 13 | 26 | 34 | 27 | * |
| 1996 Apr 9-10 | 13 | 22 | 33 | 32 | * |
| 1995 Apr 21-23 | 14 | 28 | 33 | 24 | 1 |
| | | | | | |

^{*} Asked of a half sample.

[†] WORDING: How worried are you that you or someone in your family will become a victim of a terrorist attack -- very worried, somewhat worried, not too worried, or not worried at all?

Based on one night poll of national adults with a margin of error of ±4 pct. pts.

WORDING IN 1996 AND 1998: How worried are you that someone in your family will become a victim of a terrorist attack similar to the bombing in Oklahoma City?

WORDING IN 1995: How worried are you that you or someone in your family will become a victim of a terrorist attack similar to the bombing in Oklahoma City?

12. How would you rate economic conditions in the country today -- as very good, somewhat good, somewhat poor or very poor?

| | Nov. <u>3-5</u> | Oct. <u>27-29</u> | Sept. <u>22-24</u> | Aug. 30- Sept. 2 | June <u>14-15</u> | May <u>5-7</u> |
|---------------|-----------------|-------------------|--------------------|---------------------|-------------------|----------------|
| Very good | 8% | 13% | 12% | 9% | 9% | 10% |
| Somewhat good | 41% | 49% | 47% | 35% | 42% | 42% |
| Somewhat poor | 32% | 24% | 26% | 34% | 31% | 26% |
| Very poor | 18% | 13% | 15% | 22% | 16% | 21% |
| No opinion | 1% | 1% | * | * | 2% | 1% |

CNN/USA TODAY/GALLUP TRENDS

| | Very good | Some- what good | Some- what poor | Very poor | No opinion | Total good | Total <u>poor</u> |
|-------------------|--------------|-----------------------|-----------------------|--------------|---------------|---------------|----------------------|
| 2006 Mar 10-12 | 13 | 46 | 26 | 15 | * | 59 | 41 |
| 2005 Sep 8-11* | 7 | 46 | 34 | 13 | * | 53 | 47 |
| 2005 Apr 29-May 1 | 5 | 45 | 33 | 16 | 1 | 50 | 49 |
| 2004 Dec 17-19 | 8 | 45 | 28 | 19 | * | 53 | 47 |
| 2004 Jan 29-Feb 1 | 5 | 47 | 28 | 19 | 1 | 52 | 47 |
| 2003 Dec 5-7 | 7 | 50 | 30 | 12 | 1 | 57 | 42 |
| 2003 Oct 10-12 | 4 | 40 | 37 | 19 | * | 44 | 56 |
| 2003 Mar 14-15 | 2 | 33 | 39 | 25 | 1 | 35 | 64 |
| 2003 Feb 24-26 | 3 | 31 | 43 | 22 | 1 | 34 | 65 |
| 2002 Dec 9-10 | 3 | 41 | 41 | 14 | 1 | 44 | 55 |
| 2002 Oct 21-22 | 3 | 38 | 42 | 16 | 1 | 41 | 58 |
| 2002 Sep 20-22 | 5 | 49 | 35 | 11 | * | 54 | 46 |
| 2002 Jul 26-28 | 5 | 46 | 37 | 12 | * | 51 | 49 |
| 2002 Jun 28-30 | 5 | 53 | 33 | 9 | * | 58 | 42 |
| 2002 Apr 5-7 | 6 | 55 | 30 | 9 | * | 61 | 39 |
| 2002 Jan 11-14 | 7 | 50 | 32 | 10 | 1 | 57 | 42 |
| 2001 Dec 14-16 | 5 | 45 | 37 | 12 | 1 | 50 | 49 |
| 2001 Sep 21-22 | 7 | 50 | 34 | 8 | 1 | 57 | 42 |
| 2001 Apr 20-22 | 10 | 57 | 25 | 7 | 1 | 67 | 32 |
| 2001 Feb 9-11 | 16 | 64 | 16 | 3 | 1 | 80 | 19 |
| 2001 Jan 15-16 | 24 | 58 | 14 | 4 | * | 82 | 18 |
| 2000 Jun 6-7 | 39 | 46 | 9 | 5 | 1 | 85 | 14 |
| 2000 Mar 10-12 | 42 | 44 | 10 | 3 | 1 | 86 | 13 |
| 1999 Jun 25-27 | 34 | 50 | 10 | 6 | * | 84 | 16 |
| 1999 Jan 8-10 | 41 | 48 | 8 | 3 | * | 89 | 11 |
| 1998 Jul 7-8 | 29 | 50 | 15 | 5 | 1 | 79 | 20 |
| 1998 Jan 25-26 | 24 | 57 | 14 | 4 | 1 | 81 | 18 |
| 1998 Jan 24-25 | 24 | 57 | 13 | 5 | 1 | 81 | 19 |
| 1998 Jan 23-24 | 24 | 57 | 15 | 4 | * | 81 | 19 |
| 1997 Oct 27-29 | 24 | 55 | 15 | 4 | 2 | 79 | 19 |
| 1997 Aug 22-25 | 17 | 52 | 21 | 9 | 1 | 69 | 30 |

-11-

^{*} Asked of a half sample.

14. Do you favor or oppose the U.S. war in Iraq?

| | Nov. <u>3-5</u> | Oct. <u>27-29</u> | Oct. <u>20-22</u> | Oct. <u>13-15</u> | Oct. <u>6-8</u> | Sept. 29- Oct. 2 |
|------------|-----------------|---------------------|-------------------|-------------------|--------------------|---------------------|
| Favor | 33% | 38% | 34% | 34% | 32% | 38% |
| Oppose | 61% | 59% | 64% | 64% | 62% | 61% |
| No opinion | 6% | 3% | 3% | 2% | 7% | 1% |
| | Sept. 22-24 | Aug. 30- Sept. 2 | Aug. 18-20 | Aug. <u>2-3</u> | June <u>14-15</u> | |
| Favor | 40% | 39% | 35% | 36% | 38% | |
| Oppose | 59% | 58% | 61% | 60% | 54% | |
| No opinion | 1% | 2% | 3% | 3% | 8% | |

CNN/USA TODAY/GALLUP TRENDS

| | <u>Favor</u> | <u>Oppose</u> | No opinion |
|-----------------|--------------|---------------|------------|
| 2006 Feb 9-12 * | 40 | 56 | 4 |
| 2005 Jun 16-19 | 39 | 59 | 2 |
| 2005 Mar 18-20* | 47 | 47 | 6 |
| 2004 Nov 19-21* | 48 | 46 | 6 |
| 2003 Oct 24-26 | 54 | 43 | 3 |
| 2003 Apr 22-23 | 71 | 26 | 3 |
| 2003 Apr 10 | 72 | 22 | 6 |
| 2003 Apr 7-8 | 68 | 28 | 4 |
| 2003 Apr 5-6 | 70 | 27 | 3 |
| 2003 Mar 29-30 | 70 | 27 | 3 |
| 2003 Mar 24-25 | 71 | 27 | 2 |
| 2003 Mar 22-23 | 72 | 25 | 3 |

 $Would you favor \ or \ oppose \ invading \ Iraq \ with \ U.S. \ ground \ troops \ in \ an \ attempt \ to \ remove \ Saddam \ Hussein \ from \ power?$


| | <u>Favor</u> | Oppose | No opinion | | Favor | <u>Oppose</u> | No opinion |
|-------------------|--------------|--------|------------|------------------|-------|---------------|------------|
| 2003 Mar 14-15* | 64 | 33 | 3 | 2002 Dec. 19-22* | 53 | 38 | 9 |
| 2003 Mar 3-5 | 59 | 37 | 4 | 2002 Dec 16-17* | 58 | 35 | 7 |
| 2003 Feb 24-26 | 59 | 37 | 4 | 2002 Dec 9-10 | 55 | 39 | 6 |
| 2003 Feb 17-19 | 59 | 38 | 3 | 2002 Nov 22-24 | 58 | 37 | 5 |
| 2003Feb 7-9 | 63 | 34 | 3 | 2002 Nov 8-10 | 59 | 35 | 6 |
| 2003 Jan 31-Feb 2 | 58 | 38 | 4 | 2002 Oct 21-22 | 54 | 40 | 6 |
| 2003 Jan 23-24 | 52 | 43 | 5 | 2002 Oct 14-17* | 56 | 37 | 7 |
| 2003 Jan 10-12 | 56 | 38 | 6 | 2002 Oct 3-6 | 53 | 40 | 7 |
| 2003 Jan 3-5* | 56 | 39 | 5 | 2002 Sept 20-22* | 57 | 38 | 5 |

Would you favor or oppose sending American ground troops to the Persian Gulf in an attempt to remove Saddam Hussein from power in Iraq?

| 2002 Sept 13-16 | 57 | 39 | 4 | 2002 Aug 19-21 | 53 | 41 | 6 |
|-----------------|----|----|---|------------------|----|----|---|
| 2002 Sept 5-8* | 58 | 36 | 6 | 2002 June 17-19* | 61 | 31 | 8 |
| 2002 Sept 2-4 | 58 | 36 | 6 | | | | |

 $Would you favor \ or \ oppose \ sending \ American \ troops back \ \ to \ the \ Persian \ Gulf \ in order \ to \ remove \ Saddam \ Hussein \ from \ power \ in \ Iraq?$

| 2001 Nov 26-27 | 74 | 20 | 6 | 1993 June 29-30 | 70 | 27 | 3 |
|----------------|----|----|---|-------------------|----|----|---|
| 2001 Feb 19-21 | 52 | 42 | 6 | 1992 Mar 30-Apr 5 | 55 | 40 | 5 |



-12- November 3-5, 2006

16. Do you think the war with Iraq has made the U.S. safer or less safe from terrorism?

| | Nov. | Oct. | August | May |
|------------------|------------|------------|--------------|------------|
| | <u>3-5</u> | <u>6-8</u> | <u>18-20</u> | <u>5-7</u> |
| Safer | 35% | 36% | 37% | 33% |
| Less safe | 56% | 53% | 55% | 53% |
| No change (vol.) | 7% | 7% | 7% | 10% |
| No opinion | 2% | 4% | 2% | 4% |

CNN/USA TODAY/GALLUP TRENDS

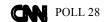
| | | | No change | |
|------------------|--------------|-----------|---------------|------------|
| | <u>Safer</u> | Less safe | <u>(vol.)</u> | No opinion |
| 2005 Aug 5-7 | 34 | 57 | 6 | 3 |
| 2005 Jul 7-10 ^ | 40 | 54 | 5 | 1 |
| 2005 Jun 29-30 | 44 | 39 | 13 | 4 |
| 2005 Jun 24-26 ^ | 43 | 46 | 8 | 3 |
| 2004 Oct 1-3 | 47 | 45 | 5 | 3 |
| 2004 Jun 21-23 | 37 | 55 | 6 | 2 |
| 2004 Mar 5-7 | 50 | 37 | 10 | 3 |
| 2003 Dec 15-16 ^ | 56 | 33 | 9 | 2 |
| 2003 Nov 14-16 | 48 | 43 | 7 | 2 |
| 2003 Oct 24-26 | 45 | 43 | 10 | 2 |
| 2003 Apr 22-23 | 58 | 33 | 8 | 1 |
| 2003 Apr 10 † | 51 | 37 | 9 | 3 |

November 3-5, 2006 -13-

Based on a half sample.
Polls conducted entirely in one day, such as this one, are subject to additional error or bias not found in polls conducted over several days.

18. As you may know, John Kerry recently made a controversial comment concerning Iraq. Based on what you have read or heard, which of the following statements comes closest to your opinion of Kerry's comment: You are angry about Kerry's comment. You are upset, but not angry about Kerry's comment, or Kerry's comment did not bother you

| | Nov. <u>3-5</u> |
|------------------------|-----------------|
| Angry | 21% |
| Upset but not angry | 28% |
| Did not bother you | 36% |
| Not heard enough to | |
| have an opinion (vol.) | 14% |
| No opinion | 1% |



-14- November 3-5, 2006